
Statistics in the Community:


Community-University Partnerships Fostering Data Science Education

Stephen Salerno
Statistics in the Community (STATCOM)
Department of Biostatistics
University of Michigan

SDSS 2020 | June 4, 2020



OUTLINE



- The Need
- Who We Are
- Our Approach
- Impact and Growth
- Broader Initiatives
- Future Directions
- Many, Many Thanks

CONSIDER...



Allocating \$18 million to improve quality of life services for a senior population

Determining optimal placements of mobile food pantries in low-income areas

Predicting crisis of calls from high-risk, runaway, and homeless youth





LOCAL NEED FOR DATA

Local non-profits and small governmental organizations could benefit from answering data-driven questions.







STATISTICS IN THE COMMUNITY

A community outreach program for data organization, analysis, and interpretation

Offers the expertise of students, free of charge, to non-profit organizations

Provides a valuable link between the university and surrounding community



OUR MISSION: WHY IT MATTERS

Community partners can use their data to allocate resources, understand target populations, and improve their efficiency





OUR MEMBERS

Our membership is comprised of students in over 10 UM departments



Emily Morris Amy Singer Cathie Spino

Emily Roberts Tom Braun

Stephen Salerno


LEADERSHIP TEAM

Not Pictured:

Edmund Woolridge,

Ben Brennan

A BRIEF HISTORY OF STATCOM



2001

STATCOM was founded at Purdue University

2006




Our chapter was chartered at Michigan

Today



100+ members from 10+ departments

SCOPE OF WORK



60+ Survey of Washtenaw County

Genesee (Flint) County Health Department

Myeloproliferative Neoplasms (MPN) Research Foundation

Area Agency on Aging 1-B, Washtenaw County

Washtenaw County Water Resource Commission

United Way of Washtenaw County

The Detroit Children's Center

Catholic Social Services

Ozone House of Ann Arbor

Michigan Broadband Access Network

Food For Thought, Toledo

Stand with Trans

Food Gatherers of Washtenaw County

Detroit College Access Network

Ann Arbor Public Schools Education Foundation

Adolescent Health Initiative

University of Michigan Health System

... and many more!

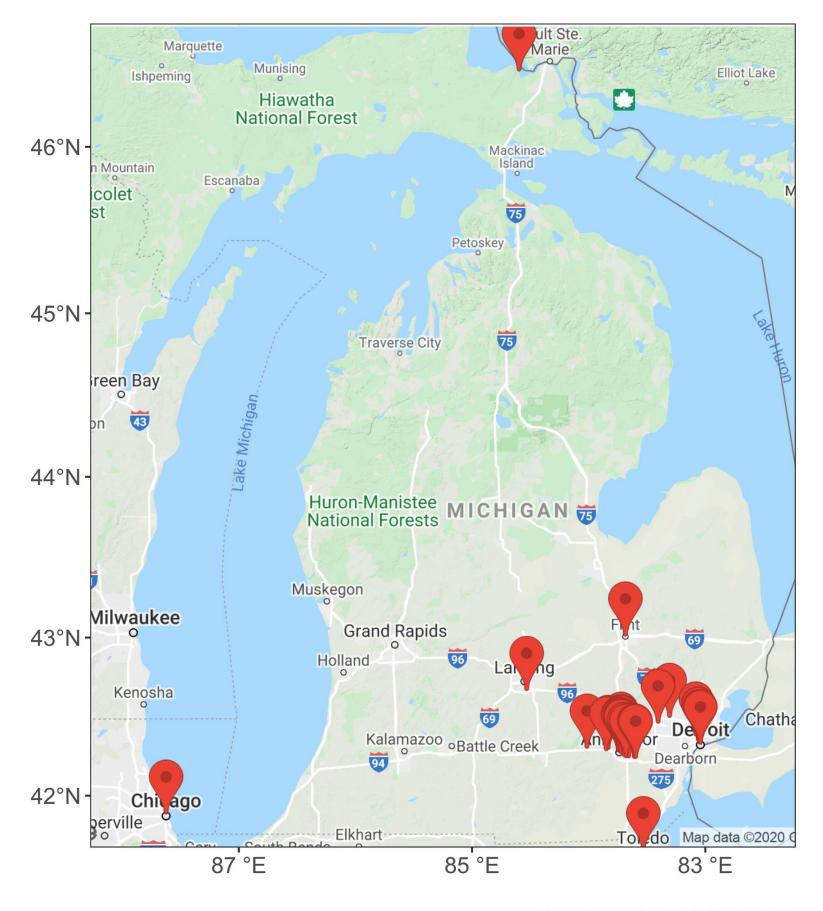
Impact & Growth

(This would not be a proper statistics talk without tables and figures)



WHERE ARE OUR PROJECTS?


Our reach is expanding beyond southeast Michigan to Illinois and Ohio

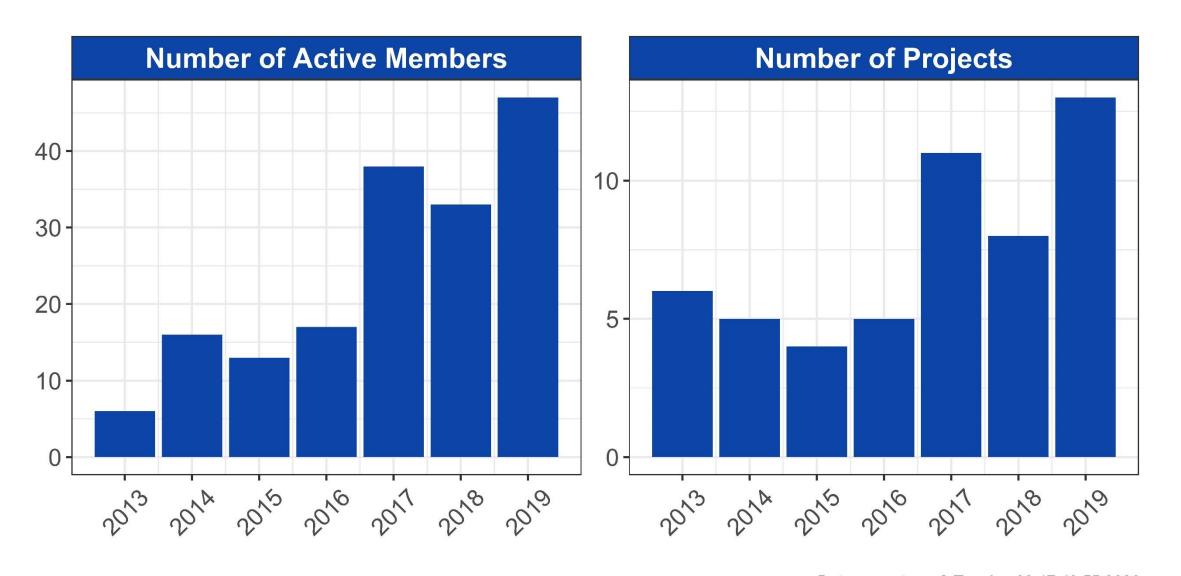


Excluding one location in Portland, OR Data current as of: Sat May 16 15:04:17 2020

STATCOM'S GROWTH

Engagement up from 6 active members on 6 projects (2013) to 47 members on 13 projects (2019)







statilicom

















UNIVERSITY PARTNERSHIPS



Broader Initiatives



STATCOM developed a series of workshops in R syntax, exploratory data analysis, data visualization, and reproducible research with RMarkdown/Projects:


- > Offered semesterly to the School of Social Work and CTAC
- > Expanded last year to included the School of Education and CEDER

DATA FOR PUBLIC GOOD SYMPOSIUM

Year	Attendees	Disciplines	Talks	Posters
2018	50	12	6	10
2019	75	32	10	12
2020	139*	48	10	14

^{*92} In-Person Attendees + 47 Live-Streaming

STATCOM, CTAC, CEDER, and MIDAS host a university-wide symposium to showcase research efforts and community-based partnerships at the university that improve humanity by using data for good.



NATIONAL OUTREACH

Our chapter has begun several outreach initiatives:

- magazine.amstat.org/blog/2018/04/01/statcom-universities/
- bloomberg.com/lp/d4gx-2018/





Data for Good In Your Neighborhood: A case study on how data can benefit your local community


Timothy NeCamp University of Michigan Ann Arbor, MI tnecamp@umich.edu

Evan Reynolds University of Michigan Ann Arbor, MI evanlr@umich.edu Emily Morris University of Michigan Ann Arbor, MI emorrisl@umich.edu

Stephen Salerno University of Michigan Ann Arbor, MI salernos@umich.edu

Data 4 Good Dashboard

Many more details forthcoming!



60+ SURVEY



Background: \$18 million to improve quality of life for older adults, focusing on those with lower life expectancy and socioeconomic status

Goal: Inform funding allocation by developing, administering, and analyzing a survey assessing the quality of life of older adults



60+ SURVEY

Utilized a validated questionnaire to assess quality of life (QOL)

Administered 750 surveys through other community organizations

Regressed composite QOL score on three vulnerabilities of interest

60+ SURVEY RESULTS

Financial vulnerability was associated with lower QOL

Presented AAACF with community reports

Information is being used to allocate funding for services





WHY THIS WAS A GOOD PROJECT

Oversaw from conception to interpretation

Findings used to inform policy decisions

Leveraged many community partnerships

Students directly impacted this population

"STATCOM fills such an important gap in data management and analysis for community-based organizations."

LESLI HOEY, PHD, ASSISTANT PROFESSOR, URBAN AND REGIONAL PLANNING



"This connection between classroom knowledge and real-world practice has been invaluable to me in furthering my understanding of applied statistics."

ADAM PETERSON, PHD CANDIDATE, BIOSTATISTICS

"It's been incredibly beneficial having highly trained and knowledgeable STATCOM representatives help us."

SHELAGH SAENZ, DIRECTOR OF CAREER DEVELOPMENT, SCHOOL OF PUBLIC HEALTH

MEDIA & RECOGNITION

Attend The University Of Michigan Data For Public

Data for Public Good Symposium
Tuesday, February 25, 2020, Weiser Hall, 10th Floor

ns on ways in which students, faculty, staff and community members

Michigan Difference Student Leadership Awards

We hereby recognize

Statistics in the Community

LOFESSIONAL ORGANIZATION OF THE YEAR AWARD



Learning Through Service

Financial Vulnerability

Congratulations to STATCOM members Soumik Purakayastha, Lyna Truong, Mukai Wang, Tian Xie for winning the best presentation award in the MIDAS data challenge for JD Power group!

U-M symposium focuses on how data can be used in service to others

DATE: 10 a.m.-4:30 p.m. Feb. 25, 2020

Working in Everyone's Backyard: Statistics in

EVENT: The 3rd annual University of Michigan Data for Public Good Symposium will highlight the unique ways in which students, faculty, staff and community members have worked together to

The event also includes a presentation by <u>Data</u> D quality information and analysis to nonpr governments, businesses and indi-U-M symposium: Where data and doing good intersect

y Nilya Gupta, Michigan News

hich provides account dations, univ HOME . WE ARE MICHIGAN PUBLIC HEALTH

n-making in Discovering Biostatistics and Its Broad **Applications**



February 10, 2020

Contact: Laurel Thomas

Itgnagey@umich.edu


Share on: y f in

herine Hoffman, MS '18 arch Biostatistician, Weill Cornell Medicine ver 3, 2019, Biostatistics, Big Data, Engaged Learning, Mental Health, Professional

Evan Reynolds Graduate Student of the Year Award

leader of the organ members with 5 pr today. The chapter the Flint Water Cr funds to improvin responsible for o is a testament to exploded due, his peers in sta

Statistics in the Community (STATCOM) at the University of Michigan is a community of data students of data outreach organization statistics graduate students of data outreach organization of the organization o Statistics in ganizatio outreach organizatio STATCOM members win Best Presentation Award in the Student Data charge, to non-profit charge, to non-profit charge, analy! Challenge





Community

Engagement Award

This certificate is proudly presented to

The power of big data in areas like business analytics and advantagement within data science is exploring analytics and advantagement. Statistics in the Community

Big Data, Big Impact

Professional Organization of the Year

Statistics in the Community (STATCOM) at the University of Michigan is a community outreach organization that offers the expertise of statistics graduate students, free of charge, to non-profit governmental and community organizations in the areas of data organizati HOME Ausis, and interpretation. This includes schools, government agencies homeless shelters, advocacy groups, libraries, adult learning Statistics of the Augustic Health Community chapter has seen tremendous learning Statistics Served with Love: A Family P HOME - MICHIGAN PUBLIC HEALTH Community Chapter has developed The chapter has developed moact of the Water of life in Michigan Public Health News Center Community.



June 27, 2018, Biostatistics, MS, PhD, Students, Biostatistics, Community Partnership, Detroit, Engaged Learning, Michigan, Statistics, Student Organizations


















































CONTACT STATCOM:



statcom-um@umich.edu



sph.umich.edu/biostat/statcom/



@statcom_um

CONTACT STEPHEN:



salernos@umich.edu




sph.umich.edu/biostat/



@StephenSalerno4

Additional References

SCOPE OF WORK



Advice and assistance are offered on a wide variety of statistical issues including:

- Use of data to improve decision making processes
- Survey/sample design and analysis
- Design and analysis of studies and experiments
- Methods of summarizing and visualizing data
- Use of data to detect trends and make predictions

STATCOM is able to assist with study design, data analysis, and the interpretation of results, but does not have the resources to collect or enter data

STATCOM was featured in several recent articles and editorials:

- The Pursuit (2018): https://sph.umich.edu/pursuit/2018posts/working-in-everyones-backyard.html
- SPH Findings (2018): sph.umich.edu/news/2018posts/statcom-062718.html
- Michigan News (2019): engaged.umich.edu/news-features/u-m-symposium-where-data-and-doing-good-intersect/
- Michigan Research (2019): research.umich.edu/news-issues/michigan-research/big-data-big-impact
- We are Michigan Public Health (2019): sph.umich.edu/stories/2019posts/stephen-salerno.html
- We are Michigan Public Health (2019): sph.umich.edu/stories/2019posts/katherine-hoffman.html
- Michigan News (2020): news.umich.edu/u-m-symposium-focuses-on-how-data-can-be-used-in-service-to-others/
- Cronicle Tech Press (2020): https://cronicle.press/2020/02/18/attend-the-university-of-michigan-data-for-public-good-symposium-feb-25th/

Listed below are recent accolades received by members of STATCOM:

- April 2018: University of Michigan Professional Organization of the Year
- April 2018: Evan Reynolds, University of Michigan Student Leader of the Year
- October 2019: Best Presentation, MIDAS Student Data Challenge
- April 2020: University of Michigan Professional Organization of the Year
- April 2020: School of Public Health Community Engagement Award

MEDIA & RECOGNITION

MANY, MANY THANKS

- Current STATCOM Leadership: Emily Morris, Emily Roberts, Amy Singer, Edmund Woolridge, Ben Brennan, Cathie Spino (Faculty Advisor), Tom Braun (Faculty Advisor)
- (Recent) Past Leadership: Evan Reynolds, Tim NeCamp, Mike Elliott (Faculty Advisor)
- Faculty: Bhramar Mukherjee, Rod Little, Lili Zhao, Veronica Berrocal, Josh Errickson
- University Collaborators: Jing Liu (MIDAS), Trisha Fountain (MIDAS), Sarah Hallum (MIDAS), Bri Christy (CTAC), Sarah Gallagher (CTAC), Sarah Beu (CEDER)
- This Session: Leah Jager, Lynne Steuerle Schofield, Aboozar Hadavand
- My Advisor: Yi Li + many others who contribute to or support our mission and work
- Our Volunteers, Our Volunteers, Our Volunteers, Our Volunteers, Our Volunteers